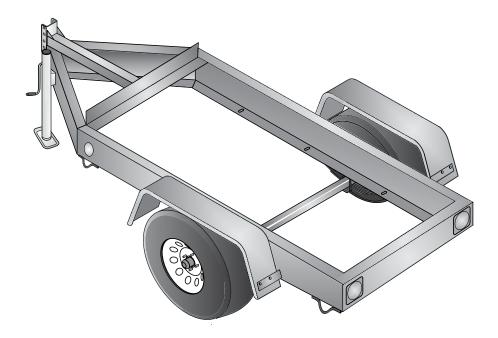


## TRLR25US

## **MQ POWER Single Axle Trailer**



| TRLR25US Technical Data                                    |   |  |  |  |
|--|---|--|--|--|
| Gross Vehicle Weight Rating (GVWR) — 2,720 lbs. (1,234 kg) | Tire Size — ST175/80D13 LR-C              |  |  |  |
| Gross Axle Weight Rating (GAWR) — 3,500 lbs. (1,588 kg)    | Wheel Bolt Pattern — 5 Lug                |  |  |  |
| Coupler Rating — See coupler options on back page.         | Tire Load Rating — 1,360 lbs/617 kg (ea.) |  |  |  |

### STANDARD TRAILER EQUIPMENT

- Fits MQ Power Generator Model DCA25USI, DCA25SSIU4F
- Single-axle Design with Leaf Spring Suspension
- H.D. Welded Steel Frame Construction
- Formed Channel for Generator Mounting and Support
- 4-hole Channel Allows 3-position, Adjustable Coupler Height; 4-inches O/A
- Tongue Mounted Swivel Jack (rated 2,000 lbs./907 kg lift)
- Replaceable, Bolt-on Steel Fenders
- Powder Coat Paint Process including: Frame, Channel, Actuator and Fenders
- D.O.T. Approved Tail Lamps, Stop Lamps, Turn Signal Lamps, Side Marker Lamps



# TRLR25US

## **MQ POWER Single Axle Trailer**

### **OPTIONAL TRAILER EQUIPMENT**

- Pintle Eye 3-inch
- Adjustable 2-inch Ball Coupler
- Adjustable 2 5/16-inch Ball Coupler
- Rear Stabilizer Stands
- Spare Tire with Locking Mount
- Anti-Theft Wheel Lock

### **Coupler Options**

3" Pintle Eye 20,000 lbs. (9,072 kg)



#EE36264

2" Ball Coupler 6,000 lbs. (2,722 kg) #29228



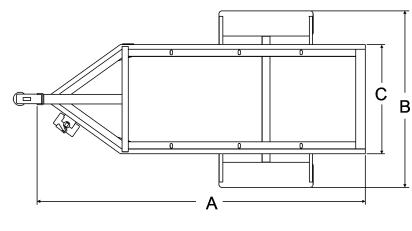
10,000 lbs. (4,536 kg) #EE43254

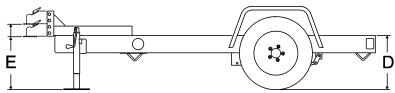


2-5/16" Ball Coupler 14,000 lbs. (6,350 kg)



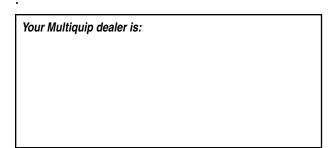
#EE43253





| Trailer Dimensions     |                     |                   |                   |                   |                   |  |
|------------------------|---------------------|-------------------|-------------------|-------------------|-------------------|--|
| A                      | В                   | С                 | D                 | E                 |                   |  |
|                        | В                   |                   |                   | MIN               | MAX               |  |
| 104.5 in<br>(2,654 mm) | 56 in<br>(1,422 mm) | 35 in<br>(889 mm) | 17 in<br>(432 mm) | 17 in<br>(432 mm) | 21 in<br>(533 mm) |  |
| Trailer Weight         |                     |                   |                   |                   |                   |  |
| 406 lbs. (184 kg)*     |                     |                   |                   |                   |                   |  |

\*Weight is approximate



© COPYRIGHT 2013 MULTIQUIP INC. TRLR25US Rev. #3 (09/12/13)



**MULTIQUIP** 

POST OFFICE BOX 6254 CARSON, CA 90749 310-537-3700 • 800-883-2551 FAX: 310-604-3831

E-MAIL: sales@multiquip.com WEBSITE: www.multiquip.com