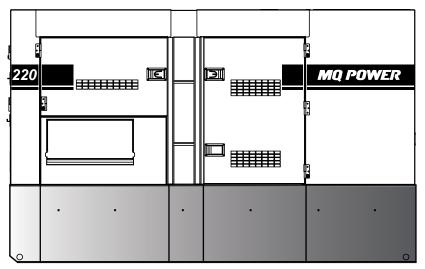


WhisperWatt™

Prime Rating — 176 kW (220 kVA) Standby Rating — 194 kW (242 kVA) 3-Phase, 50/60 Hertz, 0.8 PF



STANDARD FEATURES

- Heavy duty, 4-cycle, electronic direct injection, turbocharged, charged air cooler, variable speed fan, 1000W block heater, diesel engine provides maximum reliability.
- EPA emissions certified Tier 4 Final emissions compliant.
- Microprocessor engine control system maintains frequency to ±0.25%.
- Full load acceptance of standby nameplate rating in a single step.
- Fuel/water separator removes condensation from fuel for extended engine life. Panel mounted alarm light included.
- Sound attenuated, weather resistant, steel housing provides operation at 69 dB(A) at 23 feet. Fully lockable enclosure allows safe unattended operation.
- E-coat and powder coat paint provides durability and weather protection.
- UN31A internal fuel tank with direct reading fuel gauges are standard.
- Spill Containment Bunded design protects environment by capturing up to 122% of engine fluids.
- Brushless alternator reduces service and maintenance requirements and meets temperature rise standards for Class F insulation systems.
 - Open delta alternator design provides virtually unlimited excitation for maximum motor starting capability.
 - Automatic voltage regulator (AVR) provides precise regulation.

- Fully covered power panel. Three-phase terminals and single phase receptacles allow fast and convenient hookup for most applications including temporary power boxes, tools and lighting equipment. All are NEMA standard.
- ECU845 microprocessor-based digital generator controller.
 - Remote 2-wire start/stop control.
 - High visibility LCD display with heated screen and alphanumeric readout.
 - Operational temperature range of -40° to 85° C.
 - AC monitoring along with fuel and DEF level indicators.
- Digital engine gauges including oil pressure, water temperature, battery volts, engine speed, engine load, fuel level and DEF level.
- Analog generator instrumentation including AC ammeter, AC voltmeter, frequency meter, ammeter phase selector switch, voltmeter phase selector switch, and voltage regulator adjustment potentiometer.
- Dual frequency capability allows for operation at 50 Hz or 60 Hz.
- Automatic safety shutdown system monitors the water temperature, engine oil pressure, low coolant, low DEF, overspeed, and overcrank. Warning lights indicate abnormal conditions.
- Emergency stop switch when manually activated, shuts down generator in the event of an emergency.

DCA220SSJU4F3 *POWER* Generator

SPECIFICATIONS

Generator Specifications	
Design	Revolving field, self-ventilated Drip-proof, single bearing
Armature Connection	Star with Neutral
Phase	3
Standby Output	194 KW (242 KVA)
Prime Output	176 KW (220 KVA)
3Ø Voltage (L-L/L-N) Voltage Change-Over Bus Bars at 3Ø 240/139	208Y/120, 220Y/127, 240Y/139
3Ø Voltage (L-L/L-N) Voltage Change-Over Bus Bars at 3Ø 480/277	416Y/240, 440Y/254, 480Y/277
1Ø Voltage (L-L/L-N) Voltage Change-Over Bus Bars at 1Ø 240/120)	N/A
Power Factor	0.8
Voltage Regulation (No load to full load)	±0.5%
Generator RPM	1800
Frequency	50/60 Hz
Winding Pitch	2/3
No. of Poles	4
Excitation	Brushless with AVR
Frequency Regulation: No Load to Full Load	Isochronous under varying loads from no load to 100% rated load
Frequency Regulation: Steady State	±0.25% of mean value for constant loads from no load to full load.
Insulation	Class F
Sound Level dB(A) Full load at 23 feet	69

Engine Specifications	
Make / Model	John Deere / 6068HFG06
Emissions	EPA Tier 4 Final Certified
Starting System	Electric
Design	4-cycle, water cooled, direct injection, turbocharged, charged air cooled, EGR, DOC, and SCR.
Displacement	414.96 in ³ (6.8 liters)
No. cylinders	6
Bore x Stroke	4.17 x 5.0 in. (106 x 127 mm)
Gross Engine Power Output	323 hp (241 kW)
BMEP	316 psi (2180 kPa)
Piston Speed	1500 ft/min (7.62 m/s)
Compression Ratio	17.2 : 1
Engine Speed	1800 rpm
Overspeed Limit	2070 rpm
Oil Capacity	8.58 gallons (32.5 liters)
Battery	12V 150Ah x 1

Fuel System		
Recommended Fuel	ASTM-D975-No.1	& No.2-D*
Maximum Fuel Flow (per hour)	44.3 gallons (1	68 liters)
Maximum Inlet Restriction (Hg)	8.9 in (225	mm)
Fuel Tank Capacity	319 gallons (12	210 liters)
Fuel Consumption	gph	lph
At full load	12.0	45.5
At 3/4 load	9.4	35.5
At 1/2 load	6.9	26.1
At 1/4 load	4.6	17.3
DEF Tank Capacity	29.8 gallons (11	2.8 liters)
* - Use ultra-low sulfur diesel fuel.		

Cooling System	
Fan Load	9.6 hp (7.2 kW)
Coolant Capacity (with radiator)	12.9 gallons (48.7 liters)
Coolant Flow Rate (per minute)	119 gallons (450 liters)
Heat Rejection to Coolant (per minute)	6,944 Btu (7.33 MJ)
Maximum Coolant Friction Head	7.3 psi (50 kPa)
Maximum Coolant Static Head	78.6 ft. (24.0 m)
Ambient Temperature Rating	104°F (40°C)

Air	
Combustion Air	537 cfm (15.2 m ³ /min)
Maximum Air Cleaner Restriction	25 in. H₂O (6.25 kPa)
Alternator Cooling Air	1459 cfm (41.3 m ³ /min)
Radiator Cooling Air	9,450 cfm (267.5 m ³ /min)

Exhaust System	
Gas Flow (full load)	1119 cfm (31.7 m ³ /min)
Gas Temperature	752°F (400°C)
Maximum Back Pressure	78 in. H ₂ O (19.6 kPa)

Amperage	
Rated Voltage	Maximum Amps
1Ø 120 Volt	488.9 Amps (4 wire)
1Ø 240 Volt	244.4 Amps (4 wire)
3Ø 208 Volt	529 Amps
3Ø 240 Volt	529 Amps
3Ø 480 Volt	264 Amps
Main Line Circuit Breaker Rating	600 Amps
Over Current Relay Trip Set Point 480V Mode Only	256 Amps

WARRANTY*

John Deere Engine

12 months from date of purchase with unlimited hours or 24 months and prior to the accumulation of 2000 hours (whichever occurs first).

Generator

24 months from date of purchase or 2000 hours (whichever occurs first). **Trailer**

12 months excluding normal wear items.

*Refer to the express written, one-year limited warranty sheet for additional information.

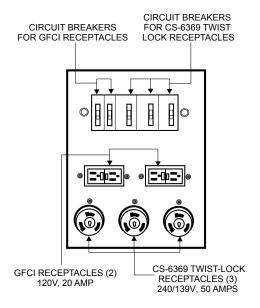
NOTICE

Specifications sheet is subject to change and is not intended for use in installation design.



A MQ POWER DECIBEL LEVELS Our soundproof housing (90)--Subway / truck traffic allows substantially lower operating noise levels than competitive (80) -Average city traffic designs. WhisperWatts are at home on (70) -Inside car at 60 mph construction sites. in WhisperWatt at 23 feet residential (60) — Air conditioner at 20 feet neighborhoods, and at hospitals - just about (50) — Normal conversation anywhere.

GENERATOR OUTPUT PANEL



OPTIONAL GENERATOR FEATURES

- Parallel Controls provides the ability to connect multiple generators together into a single power generation system.
- **PowerBalanceTM** designed to assist generators when operating under low temperature and/or low load conditions to insure peak performance.
- Battery Charger provides fully automatic and selfadjusting charging to the generator's battery system.
- Crankcase Vent Blanket with Heating Element insures proper crankcase ventilation in freezing conditions. (Unit comes standard with a non-heated crankcase blanket)
- Trailer Mounted Package meets National Highway Traffic Safety Administration (NHTSA) regulations. Trailer is equipped with electronic or surge brakes on all axles.

OPTIONAL CONTROL FEATURES

■ Audible Alarm — alerts operator of abnormal conditions.

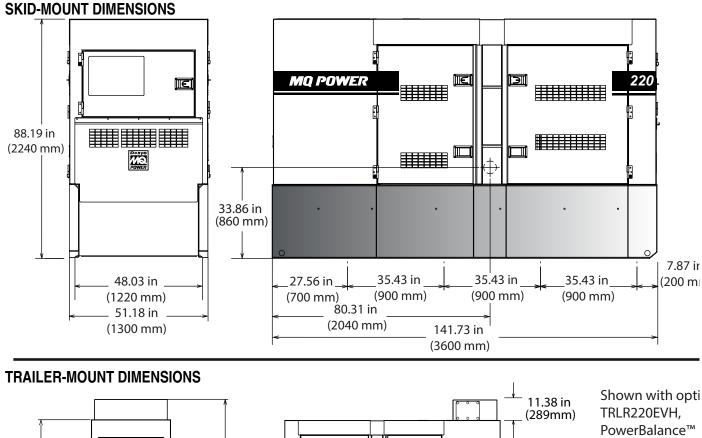
OPTIONAL FUEL CELL FEATURES

- Sub-base Fuel Cells (double wall) additional fuel cell for extended runtime operation. Contains a leak sensor, low fuel level switch, and a secondary containment tank. UL142 listed.
- 12 hours of minimum run time.
- 24 hours of minimum run time.

OPTIONAL OUTPUT CONNECTIONS

- Cam-Lok Connectors provides quick disconnect alternative to bolt-on connectors.
- Pin and Sleeve Connectors provides industry standard connectors for all voltage requirements.
- Output Cable available in any custom length and size configuration.





Stabilizer Jacks, MQ POWER 220 IC. 116.78 in Spare Tire, (2966 mm) Storage Box, 105.4 in (2677 mm) ▫▦▦ and Grab Handle 110 89 in 212.9 in (2261 mm) (5408 mm)

DCA220SSJU4F3 Weights*		D
Dry Weight	8,399 lbs. (3,810 kg)] [
Wet Weight	11,111 lbs. (5,040 kg)] []
Max. Lifting Point Capacity	16,500 lbs. (7,483 kg)	

DCA220SSJU4F3 and TRLR220EV Weights*		
Dry Weight (with TRLR220EV)	10,780 lbs. (4890 kg)	
Wet Weight (with TRLR220EV)	13,492 lbs. (6,120 kg)	

* Weights do not include options.

Generator can be placed on MQ Trailer Model TRLR220EV (H/E).

NOTICE

Features and Specifications are subject to change without notice.



MULTIQUIP 6141 Katella Avenue Suite 200 Cypress, CA 90630 310-537-3700 E-MAIL: mq@multiquip.com WEBSITE: www.multiquip.com

© COPYRIGHT 2019 MULTIQUIP INC. DCA220SSJU4F3 Rev. # 1 (10/15/19)